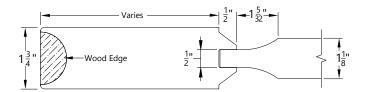


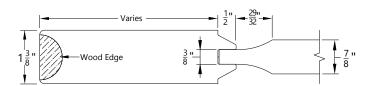
Architectural Concepts / Door Collection

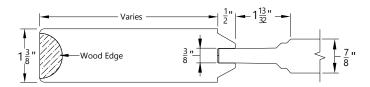
NON-RATED INTERIOR MDF DOORS

Door Construction

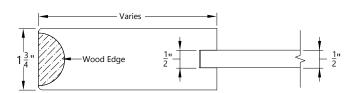
Raised Panel Profile

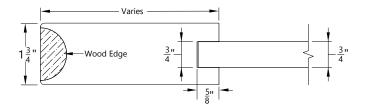






Flat Panel Profile





PRODUCT FEATURES & SPECIFICATIONS

Thickness 1 3/8" or 1 3/4"

Maximum SizeSingle: 4' x 8'(Custom sizes available)Pair: 8' x 8'

Door Material Solid MDF

Construction Method Stile and Rail

Finish Factory prime or prefinish paint

Available Styles Any standard or custom design that meets the specifications

described in the document

Maximum Glass Size Varies based on size and style

Panel Construction(Doors with panel and glass)

Raised Panel Thickness: 7/8" to 1 1/4"

Flat Panel Thickness: 1/2" or 3/4"

Panel SizeNo Minimum panel size(Doors with panel and glass)No Maximum panel size

Stock Dimensions Top Rail: 6"

Bottom Rail: 10"

(Can be larger to meet ADA requirements)

Stiles: Varies

Accoustic Rating Up to 34 STC rating

Standards ASTM E-152

Hardware Configurations Consult factory for approved

configurations

Warranty Limited lifetime warranty