


The distinctive look of every panel door we manufacture is in the profile. The door profile is defined by the joints where the sticking and panels come together and the styles of each. Fortunately, we offer over 45 combinations of sticking and panel styles, so you can achieve the perfect profile look for your project. If not, we will be happy to help you through the process to create a custom solution.

Each of our panel doors are built with authentic stile-and-rail construction for architecturally correct results. You can choose from diverse panel door styles in configurations from one to nine panels.



Sticking Options

Sticking is the pattern cut into the interior edges of every stile and rail – and is an essential component in your door's overall style. Stiles and rails are the vertical and horizontal wood pieces that create the frame of a panel door.






ROMAN OGEE (OG)

ONE STEP (OS)





COVE & BEAD (CB)

BEVEL (BV)





SQUARE STICK (SS)

OUARTER BEAD (OB)



QUARTER ROUND (QR)

Panel Options

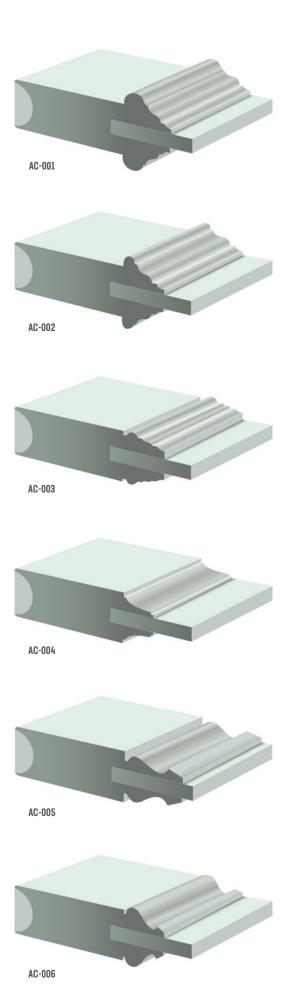
We offer various panel styles that work with the sticking to complete the style of your door's distinctive profile. You can work with our experts to find a profile that is both unique, attractive and matches your planned design aesthetic.



Raised Moulding

We have a wide selection of decorative applied mouldings that can be applied to your doors. If you don't see what you want, send us a sketch and we can build it.










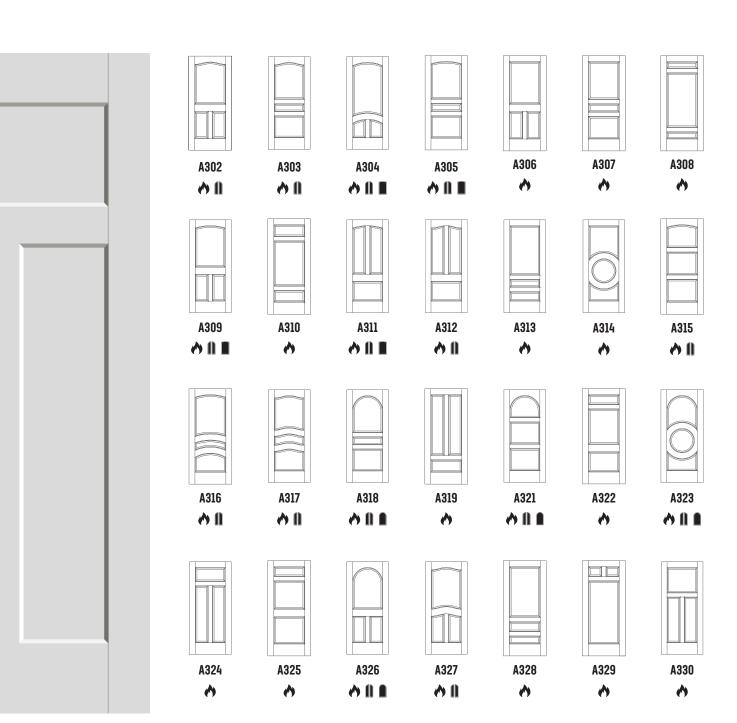
Architectural Concepts / Door Collection







Architectural Concepts / Door Collection



8




Architectural Concepts / Door Collection





Architectural Concepts / Door Collection





A514

A600

A602

A603

O II

A604

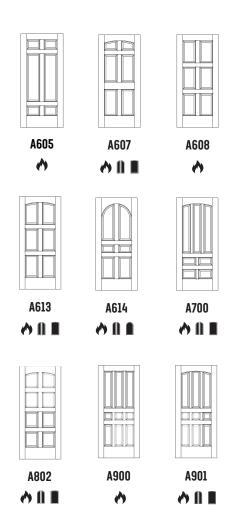
かりま

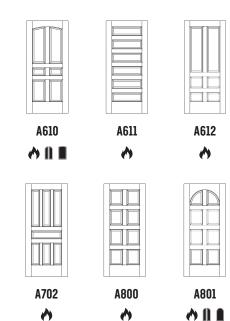
A601



Architectural Concepts / Door Collection







A609

***** 11 1

A701